# - LIFESTYLE INTERIOR COMPONENTS -

### SIGNATURE 10x12 MODEL

- + INSULATION, FIBERGLASS BATTS (R15 WALLS, R30 ROOF)
- + BASEBOARD AND DOOR CASING 4"
- + FLOORING, MOHAWK ENGINEERED LAMINATE IN 6 COLORS
- + SEAMLESS DRYWALL CLADDING FOR WALLS AND CEILING
  - + INCLUDED WITH PROFESSIONAL INSTALLATION PURCHASE
- + INTERIOR PAINT, POLAR BEAR WHITE
  - + TEXTURE NOT INCLUDED
- + ELECTRICAL PACKAGE (SEE PAGE 2)
- + HEATING & COOLING (SEE PAGE 2)
  - + OPTIONAL UPGRADE, LOCALLY SOURCED
- + ELECTRICAL SCHEMATIC (SEE PAGE 3)
- + TECHNICAL SPECIFICATIONS (SEE PAGE 4)









Ashlar Oak

Sandcastle Oak

Fawn Chestnut







Knotted Chestnut

Natural Hickory

Fumed Hickory



LIFESTYLE INTERIOR CHECKLIST	Shell Only	Lifestyle™ DIY	Lifestyle™ Professional Install
R15 Wall Insulation and R30 Roof Insulation		<b>~</b>	<b>~</b>
Electrical Package – Interior/Outdoor Lighting, Necessary Wiring, Junction Box, Outlets and Switches		<b>~</b>	<b>~</b>
Door Casing, Baseboard, and Interior Paint		<b>~</b>	<b>~</b>
Main Flooring – Mohawk Engineered Laminate, Floating Tongue and Groove		<b>~</b>	<b>~</b>
Seamless Interior Wall Cladding (Level 3-4 Smooth Finish Drywall)			<b>~</b>

## LIFESTYLE ELECTRICAL PACKAGE

#### SIGNATURE 10x12 MODEL

- + OUTLETS
- + WALL SWITCHES
- + GFCI EXTERIOR OUTLET
- + SUBPANEL



#### **LIGHTING FIXTURES**

- + RECESSED CAN LIGHTING
- + EXTERIOR LANTERN LIGHTS
  - + BRONZE & NICKEL FINISHES



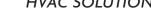
Electrical Pack Components	Quantity
Dimmer Switch	1
15 amp Switches	1
20 amp TR Duplex Receptacle	5
Panel Grounding Bar	1
125 amp Subpanel	1
NM Connectors 3/8"	14
NM Connectors 3/4"	2
Nylon Single Plate	5
Nylon Duplex Plate (Double)	1
4" LED White Recessed Downlight	4
1 Pole 20 amp GFCI/AFCI Circuit Breaker	2
1 Pole 15 amp AFCI Circuit Breaker	1
Single Work Box (Blue)	5
Double Work Box (Blue)	1
Exterior Lights	2
Exterior Light Mounting Box	2
12-2 Wiring (Yellow)	132
14-2 Wiring (White)	120
Weatherproof Galv. Ext Box	1
Weatherproof GFCI 20 amp Outlet	1
Weatherproof Plastic Cover	1

# **HEATING & COOLING**

# **HVAC SOLUTION**

## MRCOOL DIY DUCTLESS MINI-SPLIT

- + ENERGY STAR
- + SMARTPHONE APP
- + REMOTE WITH FOLLOW ME FUNCTION
- + LOUVER POSITION MEMORY
- + DIGITAL ASSISTANT READY
  - + GOOGLE ASSISTANT
  - + AMAZON ALEXA
- + SMARTPHONE APP
- + CORROSION RESISTANT CONDENSER FOR LONG LASTING PERFORMANCE IN COASTAL LOCATIONS
- + CIRCUIT BREAKER NOT INCLUDED

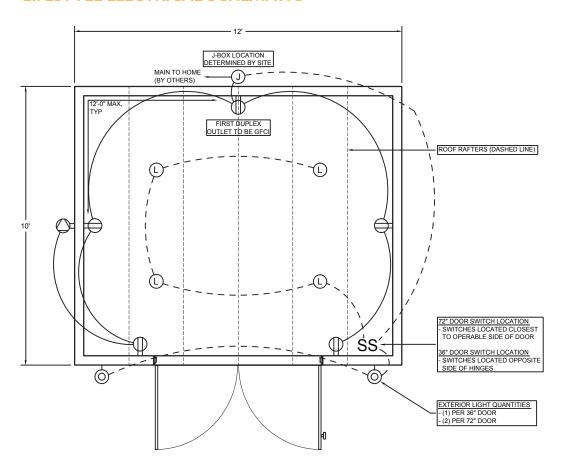




**MRCOOL DUCTLESS MINI-SPLIT NOT INCLUDED – LOCALLY SOURCED** 



### LIFESTYLE ELECTRICAL SCHEMATIC



### **ELECTRICAL LAYOUT - SIGNATURE 10x12 MODEL**

J	QTY: 1	$\Rightarrow$	QTY: 5	L QTY: 4	QTY: 1
SUB-PANEL		DUPLEX RECEPTA	ACLE	RECESSED 3" LED WITH CANISTER	EXTERIOR DUPLEX RECEPTACLE (WITH COVER)
S	QTY: 2	$\oplus$	QTY: 1	QTY: VARIES	15 AMP WIRING 20 AMP WIRING
SINGLE-POLE	SWITCH	GFCI DUPLEX RECEPTACLE		EXTERIOR LIGHT FIXTURE	(DASHED LINE)

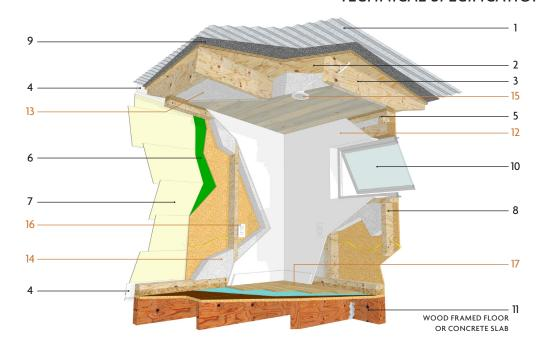
\*Typical layout shown with centered 72" door. Component and wiring layout varies by door(s) type, door(s) location, door(s) quantities and Vistalite window placement. Recommended bulbs: 160 Watts - (4) 10w CFL.

#### **ELECTRICAL GENERAL NOTES:**

- 1. TO RUN WIRING BETWEEN PANELS, DRILL (1) 1/2" Ø HOLE THROUGH STUDS AT 12" O.C. FROM B.O. SILL PLATE
- 2. JUNCTION BOX INSTALLED AT 4'-6" FROM B.O. PANEL TO B.O. BOX
- 3. OUTLETS INSTALLED 12" A.F.F. TO BOTTOM OF BOX
- 4. EXTERIOR LIGHTS INSTALLED 6'-4" AFF TO MOUNTING HOLE
- 5. 20 AMP AFCI/GFCI CIRCUIT BREAKER IS PROVIDED TO TAKE PLACE OF NEEDED GFCI RECEPTACLE

### SIGNATURE SERIES PRODUCT GUIDE -

### TECHNICAL SPECIFICATIONS



#### STANDARD FEATURES:

- 1) GALVALUME OR PAINTED CORRUGATED METAL ROOF
- 2) PLYWOOD ROOF SHEATHING
- 3) 2x RAFTERS AND BLOCKING
- 4) CUSTOM MANUFACTURED ALUMINUM FLASHING AND TRIM
- 5) SIMPSON STRONG-TIE® TIE-DOWNS AT ALL RAFTER CONNECTIONS
- 6) ZIP SYSTEM® WALL SHEATHING WITH INTEGRATED WATER-RESISTIVE BARRIER
- 7) FIBER CEMENT SIDING OR ENGINEERED CEDAR
- 8) FIR AND ENGINEERED WOOD WALL FRAMING
- 9) ROOFING FELT (BY INSTALLER OR CUSTOMER)
- 10) ENERGY EFFICIENT DUAL PANE, LOW-E FIBERGLASS **WINDOWS**

#### **FOUNDATION OPTIONS:**

11) FOUNDATION OPTIONS LOCALLY SOURCED: WOOD FRAMED FLOOR WITH CONCRETE PILES OR CONCRETE MONO SLAB

#### LIFESTYLE PACKAGE:

- 12) SEAMLESS DRYWALL INTERIOR
- 13) FIBERGLASS BATTS ROOF INSULATION
- R-21 (2x6 RAFTERS)
- R-30 (2x8 AND 2x10 RAFTERS)
- 14) FIBERGLASS BATTS WALL INSULATION
- R-15
- R-21
- 15) 4" INTERIOR RECESSED LIGHT FIXTURES
- LED (600 LUMENS)
- 16) ELECTRICAL PACKAGE
- EXTERIOR MOUNTED JUNCTION BOX WITH 15 AND **20 AMP BREAKERS**
- DUPLEX WALL OUTLET, DUPLEX GFCI OUTLET AND **EXTERIOR DUPLEX OUTLET**
- LIGHT SWITCHES
- EXTERIOR LIGHT FIXTURE(S)
- 17) FINISHED FLOORING OPTIONS
  - ENGINEERED LAMINATE WITH UNDERLAYMENT AND MOISTURE BARRIER